

H to a a

- -



# 2019 EAGLE TRAVEL TRAILERS



Family Reunion at Aguila National Park - 1991



Jayco



The new Eagle HT half-ton towable travel trailer series is available in 2 unique interior designs: MODERN FARMHOUSE, a fresh look inspired by residential trends, features Farmhouse White wood tones, custom hardware, countertops, and flooring, with retro lighting, rustic accents, and more. Shown here with optional fireplace.











Beautiful hand-glazed brown maple woodwork with chocolate accents and rustic flooring enhances Eagle's other new interior design, *American Tradition*. Optional LED fireplace and MORryde entry steps provide luxury features on shorter, lighter floorplans.



# EAGLE HT TRAVEL TRAILER FLOORPLANS





#### 272RBOK OPTIONS: A, B, F





280RSOK OPTIONS: A, D





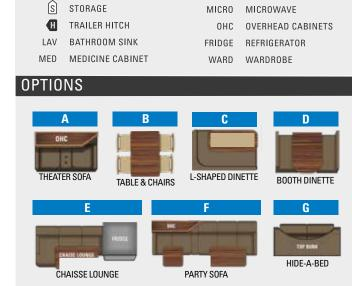
284BHOK OPTIONS: A, B, F

264BHOK OPTION: E

270RLDS OPTIONS: A, C



324BHTS OPTIONS: A, B, F, G



LEGEND

# **EAGLE HT TRAVEL TRAILER SPECS**

| FLOORPLAN | EXTERIOR<br>TRAVEL<br>LENGTH | EXTERIOR<br>WIDTH | EXTERIOR<br>HEIGHT<br>(WITH A/C) | INTERIOR<br>HEIGHT | UNLOADED<br>VEHICLE<br>WEIGHT | DRY HITCH<br>WEIGHT | GROSS<br>VEHICLE<br>WEIGHT<br>RATING | CARGO<br>CARRYING<br>CAPACITY | FRESH<br>WATER<br>CAPACITY<br>(INCLUDES WATER<br>HEATER) | GREY WASTE<br>WATER<br>CAPACITY* | BLACK<br>WASTE<br>WATER<br>CAPACITY | SLEEP<br>CAPACITY |
|-----------|------------------------------|-------------------|----------------------------------|--------------------|-------------------------------|---------------------|--------------------------------------|-------------------------------|--|----------------------------------|-------------------------------------|-------------------|
| 262RBOK   | 30' 1"                       | 8' 1"             | 11' 10"                          | 7' 0"              | 7,090                         | 675                 | 9,995                                | 2,905                         | 49   | 65*                              | 32.5                                | 3 - 4             |
| 264BHOK   | 32' 10"                      | 8' 1"             | 11' 10"                          | 7' 0"              | 7,410                         | 760                 | 9,995                                | 2,585                         | 49   | 65*                              | 32.5                                | 7 - 8             |
| 270RLDS   | 33' 11"                      | 8' 1"             | 11' 10"                          | 7' 0"              | 7,800                         | 990                 | 9,995                                | 2,195                         | 49   | 65*                              | 32.5                                | 4                 |
| 272RBOK   | 32' 6"                       | 8' 1"             | 11' 9"                           | 7' 0"              | 7,515                         | 825                 | 9,995                                | 2,480                         | 49   | 65*                              | 32.5                                | 5 - 6             |
| 280RSOK   | 35' 11"                      | 8' 1"             | 11' 9"                           | 7' 0"              | 8,465                         | 1,130               | 9,995                                | 1,530                         | 81   | 65*                              | 32.5                                | 4 - 6             |
| 284BHOK   | 35' 3"                       | 8' 1"             | 11' 9"                           | 7' 0"              | 7,990                         | 985                 | 9,995                                | 2,005                         | 81   | 65*                              | 32.5                                | 8 - 10            |
| 324BHTS   | 38' 5"                       | 8' 0"             | 11' 6"                           | 7' 0"              | 8,605                         | 930                 | 10,950                               | 2,345                         | 81   | 65*                              | 32.5                                | 6 - 8             |

\* Split tank

It is important for your safety and enjoyment that your tow vehicle be adequately sized and equipped to tow and handle the GVWR of the RV you select. Review weights and rating of your tow vehicle and consult a competent advisor for questions or advice. Whether you are new to RVing or a veteran, get a feel for the performance of your tow vehicle before heading out on the roadways. When you tow an RV, you must drive differently than when you drive a single vehicle. Practice hooking up, driving, backing up and braking in a safe environment or seek out professional instruction. Jayco affixes a weight label to each RV which lists weight information for that vehicle. See specifications chart above. Unloaded Vehicle Weight (UVW): Sometimes referred to as "Dry Weight," UVW means the typical weight of this trailer as built at the factory; The UVW, as used in product literature and other promotional materials, does not include cargo, fresh water, propane, options or dealer-installed accessories.

**Gross Vehicle Weight Rating (GVWR)**: GVWR means the maximum permissible weight of the trailer, including the UVW plus personal items, all cargo, fluids, options and dealer-installed accessories. The GVWR is equal to or greater than the sum of the UVW and the CCC.

Cargo Carrying Capacity (CCC): CCC means the maximum weight of personal items, food, fresh water, propane, tools, other cargo and dealer-installed accessories that can be carried by the trailer. CCC is equal to or less than GWWR minus UVW. The addition of options will decrease the CCC.

Hitch Weight (HW): The hitch weight, as used in product literature and other promotional materials, does not include cargo, fresh water, propane gas, options or dealer-installed accessories. The addition of these types of items will either add to or subtract from the stated hitch weight.



Eagle's luxurious rear living with outside kitchen floor plan, featuring MODERN FARMHOUSE décor, mixes contemporary kitchen styling with highly usable, custom furniture for a warm and welcoming home away from home (optional 21 cu. ft. residential refrigerator and rolling island pantry shown).







Raised-panel cabinetry, custom hardwood maple ribbon trim, and contrasting chocolate accents highlight the *Amercian Tradition* décor. An available rolling island pantry provides additional countertop and storage space while the optional Simmons® BeautyRest® king-sized bed upgrades Eagle's expansive bedroom suite.

322RLOK MAIN INTERIOR



5

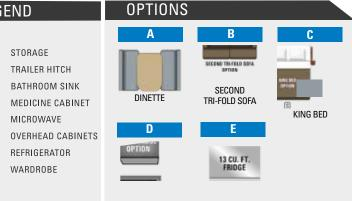


# **EAGLE TRAVEL TRAILER FLOORPLANS**









S

# EAGLE TRAVEL TRAILER SPECS

| FLOORPLAN | EXTERIOR<br>TRAVEL<br>LENGTH | EXTERIOR<br>WIDTH | EXTERIOR<br>HEIGHT<br>(WITH A/C) | INTERIOR<br>HEIGHT | UNLOADED<br>VEHICLE<br>WEIGHT | DRY HITCH<br>WEIGHT | GROSS<br>VEHICLE<br>WEIGHT<br>RATING | CARGO<br>Carrying<br>Capacity | FRESH<br>WATER<br>CAPACITY<br>(INCLUDES WATER<br>HEATER) | GREY WASTE<br>WATER<br>CAPACITY* | BLACK<br>WASTE<br>WATER<br>CAPACITY | SLEEP<br>CAPACITY |
|-----------|------------------------------|-------------------|----------------------------------|--------------------|-------------------------------|---------------------|--------------------------------------|-------------------------------|--|----------------------------------|-------------------------------------|-------------------|
| 322RLOK   | 38' 7"                       | 8' 0"             | 11' 10"                          | 7' 3"              | 9,575                         | 1,230               | 11,750                               | 2,175                         | 81   | 97.5                             | 32.5                                | 4                 |
| 330RSTS   | 39' 4"                       | 8' 0"             | 12' 0"                           | 7' 3"              | 9,780                         | 1,395               | 11,750                               | 1,920                         | 81   | 97.5                             | 32.5                                | 4 - 6             |
| 338RETS   | 39' 4"                       | 8' 0"             | 12' 0"                           | 7' 3"              | 9,645                         | 1,350               | 11,700                               | 2,055                         | 81   | 97.5                             | 32.5                                | 4 - 8             |

LAV

MED

OHC

MICRO

FRIDGE

WARD

\* split tank

It is important for your safety and enjoyment that your tow vehicle be adequately sized and equipped to tow and handle the GVWR of the RV you select. Review weights and rating of your tow vehicle and consult a competent advisor for questions or advice. Whether you are new to RVing or a veteran, get a feel for the performance of your tow vehicle before heading out on the roadways. When you tow an RV, you must drive differently than when you drive a single vehicle. Practice hooking up, driving, backing up and braking in a safe environment or seek out professional instruction. Jayco affixes a weight label to each RV which lists weight information for that vehicle. See specifications chart above. Unloaded Vehicle Weight (UVW): Sometimes referred to as "Dry Weight," UVW means the typical weight of this trailer as built at the factory; The UVW, as used in product literature and other promotional materials, does not include cargo, fresh water, propane, options or dealer-installed accessories.

**Gross Vehicle Weight Rating (GVWR):** GVWR means the maximum permissible weight of the trailer, including the UVW plus personal items, all cargo, fluids, options and dealer-installed accessories. The GVWR is equal to or greater than the sum of the UVW and the CCC.

Cargo Carrying Capacity (CCC): CCC means the maximum weight of personal items, food, fresh water, propane, tools, other cargo and dealer-installed accessories that can be carried by the trailer. CCC is equal to or less than GVWR minus UVW. The addition of options will decrease the CCC.

Hitch Weight (HW): The hitch weight, as used in product literature and other promotional materials, does not include cargo, fresh water, propane gas, options or dealer-installed accessories. The addition of these types of items will either add to or subtract from the stated hitch weight.

# **Travel Trailers Built Like Fifth Wheels**

Based on customer demands for a "flat-floored fifth wheel" build. Eagle travel trailers share the following:

**270RLDS** 

- 4-Star Handling Package
- 2" Accessory Receiver
- Shared Slide-Room Heights
- Shared Floorplans
- Taller Ceiling Heights

- Larger Tank Capacities
- Larger Pass-Through Storage
- Full Fiberglass Front Caps Upgraded Running Gear
- Luxury Options



# Furniture





# MODERN FARMHOUSE





Javco

322RLOK

# Cabinetry Main Wood

Flooring



# **Two Unique & Beautiful Concepts**

# True interior design. More choice. Mindful craftsmanship.

Every fixture, fabric and feature has been carefully selected and expertly installed. The result is an aesthetic that's extraordinary with Jayco's famous high level of livability. Designer-selected patterns and fabrics enhance the overall look and feel, while unique furniture designs and contrasting hand-picked hardware and lighting enhance each exclusive decor package.



Led by Interior Designer Stacy Stewart, our design, product development and engineering teams set out to answer the call for more choice in RV interiors and developed a marketdisrupting design concept that could be expertly crafted without hampering production.



SCAN TO LEARN MORE ABOUT EAGLE'S INTERIOR DESIGN

# **STANDARDS & OPTIONS**

|   | 5       | . /     |
|---|---------|---------|
|   | Esgle H | . Fadle |
| Customer Value Package (Mandatory)  | •       | · ·     |
| Goodyear® Endurance® Tires (Made in U.S.A.! Load Range 'E')   | CVP     | CVP     |
| Dexter® Axles with Nev-R-Adjust® brakes and E-Z Lube® hubs  | CVP     | CVP     |
| MORryde® CRE-3000™ rubberized suspension  | CVP     | CVP     |
| 15,000 BTU "Whisper Quiet" A/C  | CVP     | CVP     |
| Quick recovery gas/electric DSI water heater (17.8 gallon per hour)   | CVP     | CVP     |
| Residential Queen (60 inch x 80 inch) Simmons® mattress with under-bed storage  | CVP     | CVP     |
| Electric patio awning with integrated LED lights  | CVP     | CVP     |
| Custom machined aluminum rims   | CVP     | CVP     |
| Rear 2 inch receiver  | CVP     | CVP     |
| LED HDTV with fully digital HDMI output   | 40"     | 50"     |
| 12V AM/FM/CD/DVD/USB A/V system with Bluetooth® and HDMI®   | CVP     | CVP     |
| Stainless steel range with glass cover  | CVP     | CVP     |
| Stainless steel microwave with exhaust fan  | CVP     | CVP     |
| Hidden hinges   | CVP     | CVP     |
| "Rain-proof EZ Breeze™ 350CFM bathroom power vent<br>(patent pending, a class exclusive)"   | CVP     | CVP     |
| Rooftop and ground solar prep by Go Power® (an industry first!)   | CVP     | CVP     |
| Upgraded friction hinge entrance door with XL grab handle   | CVP     | CVP     |
| Wireless remote control system  | CVP     | CVP     |
| Keyed Alike™ lock system  | CVP     | CVP     |
| Backup camera prep (rear observation)   | CVP     | CVP     |
| Bluetooth speaker prep  | CVP     | CVP     |
| Luxury Package (Mandatory)  |         |         |
| Soft close residential kitchen drawers  | N/A     | LUX PKG |
| Integrated sound bar  | N/A     | LUX PKG |
| Washer/Dryer prep (STD select HT models)  | N/A     | LUX PKG |
| LG® solid-surface kitchen countertop with bamboo sink cover and strainer  | OPT     | LUX PKG |
| 50 amp service with dual A/C ducts and second A/C prep  | OPT     | LUX PKG |
| Frameless windows   | OPT     | LUX PKG |
| LED fireplace with 5,000 BTU electric space heater  | OPT     | LUX PKG |
| Standard Exterior Equipment   |         |         |
| 4-Star Handling Package:<br>• Dexter Axles with Nev-R-Adjust brakes and E-Z Lube hubs<br>• Wet bolt fasteners and bronze bushings<br>• Upgraded MORryde suspension<br>• Upgraded Goodyear tires   | ٠       | ۰       |
| HELIX Cooling System <sup>™</sup> (industry exclusive):<br>• Exterior-mounted 15,000 BTU "Whisper Quiet" A/C unit<br>• Jayco exclusive insulated duct design<br>• Directional and closeable A/C vents<br>• Larger return air vents with user accessible filters | •       | •       |
| I-class cambered, structural steel I-beam frame   | •       | •       |
| StrongholdVBL <sup>TM</sup> aluminum framed and vacuum bond laminated<br>gel-coated fiberglass exterior walls (including rear wall and slide<br>room end walls)   | ٠       | •       |
| Magnum Truss™ Roof System (strongest tested roof in the industry)<br>with one piece, seamless DiFlex II material  | •       | •       |
| JaySMART™ (Safety Markers And Reverse Travel) LED Lighting (patent-pending)   | •       | •       |

|  | Esgle H | . /   |
|--|---------|-------|
|  | Fadle   | Fadle |
| High gloss, fiberglass front cap with built-in specialty LED lighting  | ۰       | ۰     |
| LED exterior lighting package  | ۰       | ۰     |
| Custom automotive-grade vinyl exterior graphics package  | ٠       | ٠     |
| Power service with detachable Powersmart™ LED shore power cord   | 30AMP   | 50AMP |
| Dual 30 lb. propane bottles with auto regulator  | •       | •     |
| Sturdy, anti-slip aluminum entrance steps (Made in U.S.A.!) with blue LED light  | ٠       | •     |
| Pass-through storage with Slam-latch™ baggage doors  | ٠       | •     |
| Digital TV antenna   | ۰       | ۰     |
| Exterior marine-grade speakers   | ٠       | •     |
| Fully enclosed, LED lit universal docking center with quick connect<br>outside shower, city water connection, and black tank flush | ٠       | •     |
| Independent satellite and whole coach cable hookups  | ٠       | ٠     |
| Battery disconnect   | ٠       | •     |
| Water heater bypass  | ٠       | •     |
| Under-mounted spare tire   | ٠       | •     |
| LP quick connect (outside grill prep)  | ۰       | •     |
| Roof ladder  | ٠       | ٠     |
| "Industry's BEST" outside kitchen (select models)  | ٠       | ٠     |
| Front electric tongue jack   | ٠       | ٠     |
| Front electric stabilizer jacks  | OPT     | ٠     |
| Rear electric stabilizer jacks   | OPT     | •     |
| Standard Interior Equipment  |         |       |
| Solid hardwood slide fascia  | ٠       | •     |
| Handcrafted and glazed doors, drawers and trim   | ٠       | •     |
| Heavy-duty, 75 lb., full extension, steel ball-bearing drawer guides   | ٠       | •     |
| 5/8 inch tongue and groove joined plywood floor decking  | ٠       | •     |
| Shaw® residential carpeting with R2X® stain guard  | ٠       | •     |
| Shaw residential carpet pad with R-value and sound dampening   | ۰       | •     |
| "Wood Plank" vinyl flooring (standard minimal carpeting)   | ٠       | •     |
| LED interior lighting throughout   | ٠       | ٠     |
| LED dimmer switches in main room and dining area   | ٠       | •     |
| Central command center with built-in tank monitoring   | ۰       | ۰     |
| Tri-fold hide-a-bed sofa with residential sleep surface (select models)  | ۰       | ۰     |
| Swivel glider recliners (select models)  | ٠       | •     |
| Stainless steel kitchen sink   | ٠       | ٠     |
| Brushed nickel kitchen faucet with pullout sprayer   | ٠       | •     |
| 8 cu. ft. gas/electric refrigerator with freezer   | ٠       | •     |
| Dual USB charging ports (kitchen and bedroom)  | ٠       | •     |
| 12V charging station   | ٠       | •     |
| Extra 110V power outlets in kitchen and slide rooms  | ٠       | •     |
| Bathroom skylight  | ٠       | •     |
| LED backlit medicine cabinet with custom framed mirror (industry exclusive)  | ٠       | •     |
| Bathroom stone and glass tile backsplash   | ٠       | •     |
|  |         |       |
| Blue LED nightlights (bathrooms and bunkrooms)   | •       | •     |

|  | Esgle H | . 4   |
|--|---------|-------|
| Residential quilted bedspread and pillows                            | •       | •     |
| Smart LED Reading Lights (with blue nightlight mode)                 | ٠       | •     |
| CPAP prepped bedroom   | ٠       | ٠     |
| Carbon monoxide and LP detector                                      | •       | ٠     |
| Options  |         |       |
| Canadian Standards   | OPT     | OPT   |
| Custom contemporary or traditional interior design (Industry First!) | OPT     | OPT   |
| 16" Goodyear Endurance Tire Upgrade                                  | OPT     | STD   |
| Freestanding Rustic Table with Leaf and 2 Storage & 2 Folding Chairs | OPT     | OPT   |
| Booth Dinette (select models)  | OPT     | OPT   |
| L-Shaped Booth Dinette (270RLDS)                                     | OPT     | N/A   |
| Chaise Lounge Dinette (262RBOK & 264BHOK)                            | OPT     | N/A   |
| Party Sofa with Stowable Tables and Hide-a-bed (select models)       | OPT     | N/A   |
| LED fireplace, 5,000 BTU electric heater (requires 50 amp service)   | OPT     | LUX P |
| Wall hugger theater seating (select models, STD on 322RLOK)          | OPT     | OPT   |
| 2nd Tri-fold Hide-A-Bed Sofa (select models)                         | OPT     | OPT   |
| LG HI-MACS® solid-surface kitchen countertops                        | OPT     | LUX P |
| Rear electric stabilizer jacks                                       | OPT     | STD   |
| MORryde StepAbove entrance steps (STD select models)                 | OPT     | OPT   |
| Electric auto-leveling system (in place of rear electric jacks)      | OPT     | OPT   |
| King-sized SIMMONS® BeautyRest® mattress                             | OPT     | OPT   |
| 13 cu. ft. Gas/Electric Refrigerator                                 | N/A     | OPT   |
| 23 cu. ft. Residential Refrigerator + 1200W pure sine wave inverter  | N/A     | OPT   |
| 2nd Power Awning   | N/A     | OPT   |
| 32 inch LED TV in Master Bedroom                                     | N/A     | OPT   |
| 32 inch LED TV in Bunk House (select models)                         | OPT     | N/A   |
| 32 inch LED TV in Outside Kitchen (select models)                    | OPT     | OPT   |
| Rolling island pantry (322RLOK, 338RETS)                             | N/A     | OPT   |
| Wireless Backup/Review Camera kit                                    | OPT     | OPT   |
| Sani-con® Turbo waste management system                              | OPT     | OPT   |
| Frameless windows  | OPT     | LUX P |
| Frameless Dual Pane Tinted Safety Glass Windows                      | OPT     | OPT   |
| Generator Prep   | OPT     | N/A   |

### **CVP** - Customer Value Package

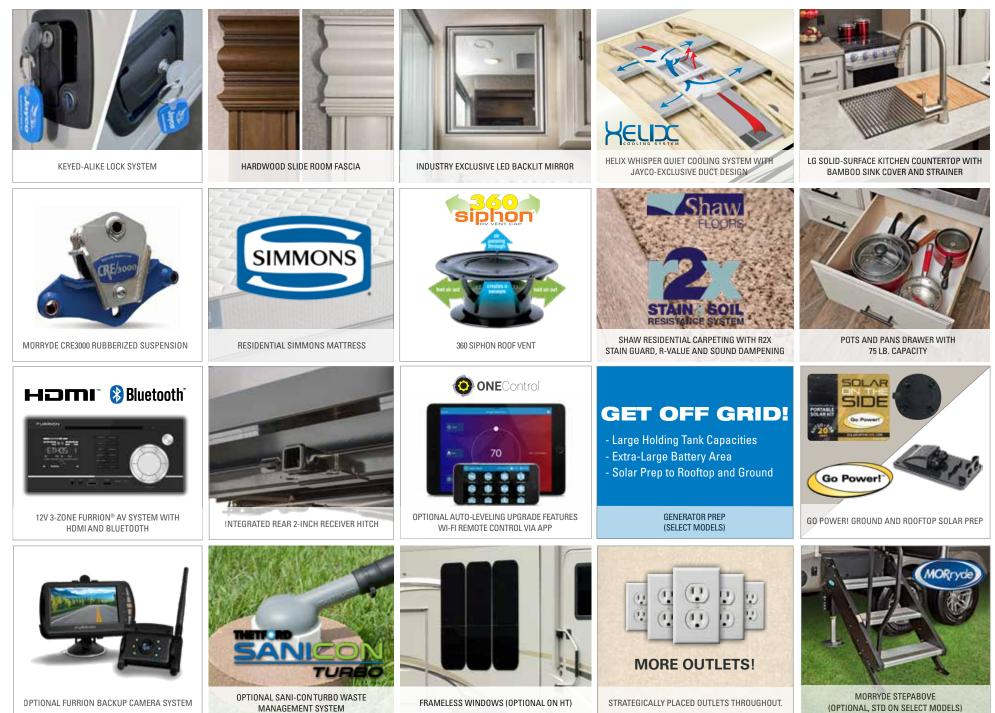
### OPT - Optional

• - Standard

N/A - Not Available STD - Standard

# LUX PKG - Luxury Package

# EAGLE ENHANCEMENTS



11





JAYCO'S BOOF **VS** OTHER BOOES **4,500 POUNDS** ON A JAYCO BOOF VS. OTHER BOOFS





**50%** 

**Stronger!** 

### **CLIMATESHIELD** 漆

### Extend your camping season with the Jayco Climate Shield.

It protects against extreme heat and extreme freezing—even in temperatures as high as 100 degrees or as low as zero degrees (Fahrenheit).\*

| LIVING ROOM    | KITCHEN        | BATHROOM                  | HOLDING TANK   | BEDROOM           |
|----------------|----------------|---------------------------|----------------|-------------------|
| @ 70°<br>@ 69° | @ 69°<br>@ 70° | <b>0</b> 71♀ <b>0</b> 68♀ | 🔍 60ዩ<br>👳 72ዩ | 71°<br>71°<br>71° |

\*Jayco tested fifth wheels in zero degrees F and 100 degrees F weather over an extended period of time in a controlled environment, and all functions of the coach were fully operational. Testing was done in a completely controlled environment; therefore, temperatures during testing may not represent actual temperatures in nature and cannot account for elements such as wind or moisture. In actual use, unit may not perform as well. Supplier of cooling components does not guarantee anything better than 20 degrees difference from ambient temperature. In addition, outside components are subject to freezing and require steps to properly insulate. Jayco's limited warranty does not cover damage caused by freezing. To learn more about Climate Shield and testing done by Jayco, visit www.jayco.com.



Meet your Jayco Dealer\_

## **Travel with Confidence**



At Jayco, we build our RVs to handle every adventure, then back them with our industryleading 2-year limited warranty. We, with support from our select partners, have you covered for 2 camping seasons. That's 730 days. You won't find a better warranty in the business, because the only strings we attach are those that deliver the ultimate in reliability. That's the Jayco difference. So go explore. For a copy of our 2-year limited warranty with complete terms and conditions, please contact your local Jayco dealer.

### **Follow Jayco** #Jayco50



JAYCO BIRD IN FLIGHT are registered trademarks of Jayco, Inc. Printed in USA 40K RB 7/18 © 2018 Jayco, Inc. 274880

Jayco, Inc. | P.O. Box 460 | Middlebury, IN 46540 🖲 RULA See dealer for further information and prices. All information in this brochure and on www.jayco.com is the latest available at the time of publication approval. Jayco reserves the right to make changes and to discontinue models without notice or obligation. Photography may show optional equipment or props used for decoration purposes only. RVs built for sale in Canada may differ to conform to Canadian codes. JAYCO and the